Falls and Fragility Fracture Audit Programme

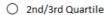
NHFD Dashboard 2015

Bedford Hospital (BED)

Figures are hospital average percentages from 2013 and 2014. Data taken from the National Hip Fracture Database.

National Hip Fracture Database lead clinician:	Raafat Farag			
Ward Management				
	2013	2014	Rating	Progress
Admitted to orthopaedic ward within 4 hours	60.2	40.9	0	₽
Mental test score recorded on admission	95.8	98.2	0	-
Perioperative medical assessment	75.8	78.0	×	-
Mobilised out of bed on the day after surgery (QS16-9)	No data	71.7	0	
Received falls assessment (QS16-11)	95.2	96.3		-
Received bone health assessment (QS16–12)	95.2	96.9		-
Best practice tariff achievement	58.9	61.1	0	-
Surgery				
	2013	2014	Rating	Progress
Surgery on day of, or day after, admission	72.6	73.8	0	-
Proportion of general anaesthetic with nerve blocks	79.4	84.5	1	
Proportion of spinal anaesthetic with nerve blocks	17.2	53.6	1	♣
Proportion of arthroplasties which are cemented	91.7	92.4	Ò	-
Eligible displaced intracapsular fractures treated with THR	11.3	9.7	×	_
Intertrochanteric fractures treated with SHS	75.0	84.4	0	
Subtrochanteric fractures treated with an IM nail	57.9	81.8	Ö	1
Outcomes				
	2013	2014	Rating	Progress
Case ascertainment	No data	63.1		
Overall hospital length of stay (days)	18.0	16.1	4	-
Return to original residence within 30 days	25.0	60.3	4	1
Developed a pressure ulcer after presentating with hip fracture	2.9	1.2		<u>-</u>
Pressure ulcer status not recorded	4.3	0.0	4	<u>-</u>
Hip fractures which were sustained as an inpatient	No data	2.4		-
Кеу				





X Lowest Quartile

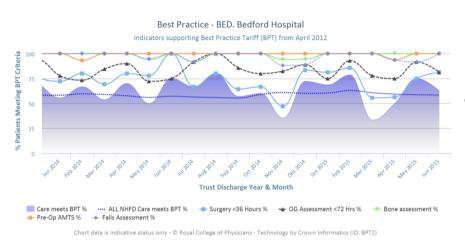
Performance improving - Performance broadly unchanged

Performance declining

Falls and Fragility Fracture Audit Programme

Run Charts

(Up to date and interactive versions of all run charts for your hospital can be viewed at www.nhfd.co.uk)



Length of Stay - BED. Bedford Hospital



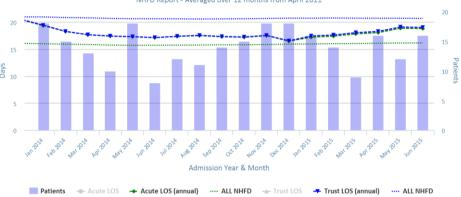


Chart data is indicative status only - www.nhfd.co.uk @ Royal College of Physicians - Technology by Crown Informatics

Overall Performance - BED. Bedford Hospital



Chart data is indicative status only - www.nhfd.co.uk © Royal College of Physicians - Technology by Crown Informatics

Patient Safety - BED. Bedford Hospital

NHFD Report - Averaged over 12 months from April 2011



Chart data is indicative status only - www.nhfd.co.uk © Royal College of Physicians - Technology by Crown Informatics